


# porous pavement solutions RIGID PAVERS

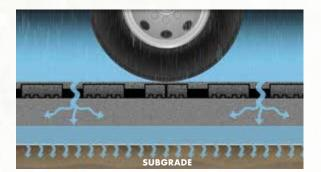


# **GEOBLOCK® & GEOPAVE®**

#### POROUS PAVEMENT SYSTEMS

#### **RIGID PAVERS DELIVER PERFORMANCE**

Environmental regulations that control and limit stormwater runoff, reduce impervious surface, and increase green space have resulted in the growth of permeable pavements for traffic areas. Presto Geosystems manufactures two highquality rigid pavers that offer numerous environmental and performance benefits over hard surface pavements.



#### **POROUS PAVEMENT OPTIONS**

The GEOBLOCK and GEOPAVE systems are both rigid porous pavements designed to handle the most demanding load support requirements while promoting natural stormwater infiltration, reducing runoff, and reducing the need for detention or retention ponds.

## **GEOBLOCK** GRASS PAVERS

Robust design delivers exceptional protection to turf, resistance to torsional loading stresses and support for optimal growing medium.





## **GEOPAVE** AGGREGATE PAVERS

Molded mesh bottom design spreads loads and keeps highly permeable aggregate confined for maximum stormwater infiltration and on-site storage.

Shown with SNAP delineators.













#### **COMMON POROUS PAVEMENT APPLICATIONS**

- Access Roads: Emergency, Maintenance & Utility Vehicles
- Roadways: Shoulders, Pull-off Areas
- Parking Areas: Daily, Overflow
- Trails & Walkways: Pedestrian Trails, Greenways, Barrier-Free Access
- Golf Courses: Cart Pathways & Edging, Tee Areas
- Residential: Driveways, Parking Areas, Camper & Boat Bays
- General: Event Areas, Pedestrian

#### **AREAS OF USE:**

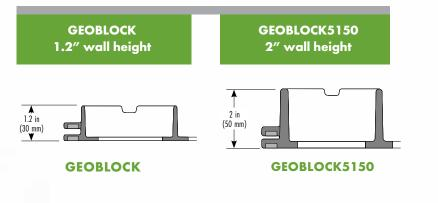
- Condominiums & Housing Complexes
- Commercial Buildings
- Educational Campuses
- Parks & Nature Preserves
- Hospitals & Medical Centers
- Shopping Centers
- Sports Facilities
- Golf Courses
- Churches
- Residential




# **GEOBLOCK® & GEOBLOCK®5150** GRASS PAVERS FOR OCCASIONAL TRAFFIC

The industry's strongest and most proven, high-performance turf protection systems address all vehicle loading and stormwater requirements. The GEOBLOCK & GEOBLOCK5150 systems' engineered base material supports loading up to HS25, is highly permeable to maximize stormwater percolation and, with topsoil infill, offers an optimal growing medium for vegetation.









# GEOBLOCK & GEOBLOCK5150 PERFORMANCE POINTS

## **High Load Transfer & Flexural Strength**

The large, rigid surface area with interconnected cell walls and strong interlocking connections offers the highest load transfer and flexural strength in the industry.

### **Resistance to Torsional Loads**

The rigid design with shared walls and strong interlocking connections resists movement or breakage from vehicle turning stresses and torsional loading.

#### **Resistance to Rutting**

Interconnected cell walls spread point loads across the paver system with minimal 'flexing', eliminating potential for concentrated drive lane rutting.

#### **Turf Performance**

Deep, interconnected cells protect topsoil and grass from damage caused by repeated loading. Topsoil infill supports healthy grass that establishes faster, remains hardier, and performs better than systems with sand infill. The engineered base material contributes to good percolation, healthy grass growth, and long-term performance.

#### Low Base Requirements

Strong unit strength lowers installation costs by requiring less base depth than lighter-weight or rolled systems to achieve HS25 loading.





# GEOBLOCK Rigid Grass Pavers offer SUPERIOR PERFORMANCE BENEFITS

## GEOBLOCK & GEOBLOCK5150 PERFORMANCE COMPARISON TO ROLLED PRODUCTS

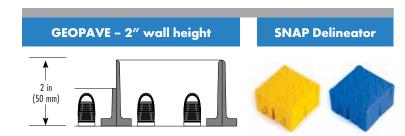


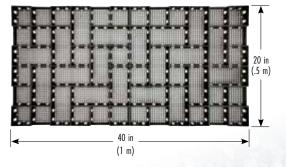


# **GEOPAVE®** AGGREGATE PAVERS FOR EVERYDAY TRAFFIC

The industry's only aggregate paver system designed from the ground up for aggregate infill. The GEOPAVE system's structural framework holds highly-permeable, open-graded base course in place through a unique herringbone cell pattern and monolithic mesh bottom. Strong connections create one contiguous pavement that is highly resistant to traffic loading and torsional stresses. The herringbone surface offers a paver-stone aesthetic and allows colored stone for design options and area differentiation. GEOPAVE pavements are a natural way to infiltrate and store stormwater on-site.













# GEOPAVE PERFORMANCE POINTS

## **High Load Distribution**

A shared wall system, strong connection clips and load-spreading mesh bottom (snow-shoe effect) offers an industry-high load transfer capability.

### **Resistance to Torsional Loads**

A shared wall system and strong connection clips create a contiguous framework that resists movement or breakage from vehicle turning stresses and torsional loads.

## **Resistance to Rutting**

Interconnected cell walls spread point loads across the paver system with minimal 'flexing', eliminating potential for concentrated drive lane rutting.

#### **Aggregate Containment**

A monolithic mesh bottom design keeps aggregate infill contained and prevents the 'lifting' effect from granular fill downward migration.

#### Low Base Requirements

Strong paver strength lowers installation costs by requiring less base depth than lighter-weight or rolled systems to achieve HS25 loading.





GEOPAVE Rigid Aggregate Pavers offer SUPERIOR PERFORMANCE BENEFITS

# **GEOPAVE** PERFORMANCE COMPARISON TO ROLLED PRODUCTS

						and the second s
	0 0					<u> </u>
Performance Point	Load Distribution	Resistance to Torsional Loading	Resistance to Concentrated Rutting	Aggregate Containment	Base Requirements	Storm water Infiltration
GEOPAVE Rigid Pavers	Contiguous pavement with shared walls, strong connection clips, and load-spreading mesh bottom offers high distribution of vehicle loads.	A shared wall system and strong connections create a framework highly resistant to movement or breakage from vehicle turning stresses and torsional loads.	A shared wall system and strong connections distribute point loads laterally and is highly resistant to concentrated rutting even in high traffic areas.	An integral mesh bottom keeps aggregate contained, preventing the 'lifting' effect from granular fill downward migration.	Interconnected cell walls and strong connections create a robust paver structure with low base requirements for structural strength.	Highly- permeable open-graded aggregate infill infiltrates stormwater exceptionally fast.
Flexible Rolled System	Disjointed cell walls that 'flex' and shallow cells do not effectively spread loading across the pavement surface.	Disjointed cell walls and weak connection points are susceptible to movement and breakage under vehicle torsional loads.	Disjointed cell walls that 'flex' under loading allow for deep rutting over time in wheel lanes.	Flexible rolled systems are typical with glued- on fabric bottoms, which are susceptible to tearing, allowing aggregate to push through the bottom.	Shallow cell walls and cell wall gaps have lower load-spreading capability, creating need for higher base requirements for structural strength.	Rolled systems with glued fabric bottoms clog and percolate much more slowly.

## STORMWATER & ENVIRONMENTAL BENEFITS

Achieve your green building and stormwater goals by incorporating the proven GEOBLOCK & GEOPAVE porous pavements in your landscape plans.

#### **HIGH PERMEABILITY**

Highly permeable systems increase groundwater recharge and decrease surface runoff associated with stormwater discharge from paved areas.

Our systems minimize site disruption and the development footprint by reducing or eliminating the need for larger, on-site stormwater ponds.

#### **STORMWATER STORAGE**

GEOPAVE pavements function as a stormwater detention/retention layer storage 'basin' and can complement underground storage systems. Depth of base can be increased when additional stormwater storage is required.

#### **IMPROVES STORMWATER QUALITY**

Both pavements increase natural water infiltration, filter contaminants and reduce non-point source pollution.

#### **RECYCLED MATERIAL CONTENT**

GEOBLOCK and GEOPAVE pavers are manufactured from up to 97% recycled polyethylene.

#### **COOLER SURFACE**

Grass and aggregate are cooler pavements that reduce the heat island effect associated with traditional hard pavements.

## **ENHANCE THE BUILT ENVIRONMENT.**

Design long-lasting, permeable pavements that perform to stringent loading and stormwater requirements and minimize environmental impacts.



## CONTRIBUTIONS TO GREEN INFRASTRUCTURE (GI) & LOW IMPACT DEVELOPMENT (LID) DESIGN

GEOBLOCK and GEOPAVE solutions are suitable for green infrastructure (GI) and low impact development (LID) land planning. Both systems promote stormwater infiltration and reduce environmental impact through their permeable pavement surfaces to effectively manage stormwater runoff at its source.

#### Contributions to U.S. Green Building LEED<sup>®</sup> Credits

Both the GEOBLOCK and GEOPAVE systems offer contributions to USGBC LEED<sup>®</sup> credits in these categories:

- Reduced Site Disturbance
  Reduced Heat Island Effect
- Stormwater Manageme
- Recycled Content

Many prestigious LEED<sup>®</sup> projects have included GEOBLOCK and GEOPAVE porous pavements because of their numerous credit contributions and the systems' sustainability and performance.

## DESIGN RESOURCES SPECIFICATION & PLANNING TOOLS

Presto Geosystems offers comprehensive and easy-to-use resources and tools for designing GEOBLOCK<sup>®</sup>, GEOBLOCK<sup>®</sup>5150 and GEOPAVE<sup>®</sup> porous pavements. CSI-specifications, design resources and videos are available for each product.



## Depth of Engineered BASE Recommendation

	GEOB	LOCK	GEOBLO	GEOBLOCK5150		GEOPAVE	
DESCRIPTION	VEGETATED SURFACES Topsoil Infill Topsoil/Aggregate Base		VEGETATED SURFACES Topsoil Infill Topsoil/Aggregate Base		AGGREGATE SURFACES Aggregate Infill Aggregate Base		
	CBR <sup>1</sup> 2-4	CBR >4	CBR <sup>1</sup> 2-4	CBR >4	CBR <sup>1</sup> 2-4	CBR >4	
Heavy Fire Truck Access & H/HS25 loading • Maximum Single Axle Loading of 40,000 lbs (178 kN)	8 in (200 mm)	6 in (150 mm)	6 in (150 mm)	4 in (100 mm)	6 in (150 mm)	6 in (150 mm)	
• Maximum Tire Pressure of 110 psi (758 kPa)	Infreque	nt Passes	Infrequent Passes		Normal Traffic		
Heavy Fire Truck Access & H/HS20 loading • Maximum Single Axle Loading of 32,000 lbs (145 kN)	8 in (200 mm)	6 in (150 mm)	6 in (150 mm)	4 in (100 mm)	6 in (150 mm)	6 in (150 mm)	
• Maximum Tire Pressure of 110 psi (758 kPa)	Infrequent Passes		Infrequent Passes		Normal Traffic		
Light Fire Truck & H/HS15 Loading • Maximum Single Axle Loading of 24,000 lbs (110 kN) • Maximum Tire Pressure of 85 psi (586 kPa)	6 in (150 mm)	4 in (100 mm)	4 in (100 mm)	2 in (50 mm)	6 in (150 mm)	4 in (100 mm)	
Utility/Delivery Truck & H/HS10 Loading • Maximum Single Axle Loading of 16,000 lbs (75 kN)	4 in (100 mm)	4 in (100 mm)	2 in (50 mm)	2 in (50 mm)	4 in (100 mm)	2 in (50 mm)	
• Maximum Tire Pressure of 60 psi (414 kPa)	Infrequent Passes		Infrequent Passes		Normal Traffic		
Cars & Pickup Truck Access • Maximum Single Axle Loading of 4,000 lbs (18 kN) • Maximum Tire Pressure of 45 psi (310 kPa)	2 in (50 mm)	2 in (50 mm)	None	None	2 in (50 mm)	None <sup>2</sup>	
- MOVINIONI IN ELIESSUE OF 43 PSI (310 KEU)	Occasional Passes		Occasional Passes		Normal Traffic		
Trail Use: Surface Stabilization • <1,000 lb • Loading for ATVs, golf carts, campers, boats, equestrian, motorcycle, bicycle, pedestrian, wheelchairs	2 in (50 mm)	2 in (50 mm)	None	None	None	None	

<sup>1</sup> For CBR<2, contact Reynolds Presto Products, Inc. for recommendations. CBR is the abbreviation for California Bearing Ratio.

<sup>2</sup> A minimum of 2 inches of aggregate base should be placed below the GEOPAVE units as a drainage layer and an infiltration storage area. Greater depth may be required depending upon design rainfall requirements and subbase permeability.

The Engineer of Record shall be responsible for the design and stability of the open graded base course.





# SITE PLANNING & DESIGN CREATE YOUR DESIGN VISION

Enhance your site plans with two unique porous pavement solutions that will define your design vision. Include GEOBLOCK® and GEOPAVE® systems in your landscape plan for optimal performance and stormwater benefits—as well as to make unique aesthetic design statements.











#### **PRESTO GEOSYSTEMS' COMMITMENT** — To provide the highest quality products and solutions.

Presto Geosystems is committed to helping you apply the best solution to your porous pavement requirements. Rely on the leaders in the industry when you need a solution that is right for your application.

Contact Presto Geosystems or their network of knowledgeable distributors/ representatives for assistance with your permeable pavement needs.

# CONSTRUCTION RESOURCES

GEOBLOCK and GEOPAVE systems are designed for easy installation—requiring less site preparation, less subgrade improvement, less excavation and less structural base than other porous pavement systems.

The paver units are easily cut with ordinary hand or power tools for installing around obstructions and contours, as well as irrigation systems. Their easy-to-handle size minimizes the quantity of units required on a given job, reducing labor and installation costs.

Product is shipped in cubes that allow stacking for maximum shipping efficiency.

GEOBLOCK and GEOPAVE pavers can be driven on when unfilled, facilitating construction equipment for installation of the topsoil infill.

## Site Evaluation and On-Site Installation Support

A qualified manufacturer's representative may be contracted to assist with pre-construction site evaluation, construction training or on-site supervision.

Contact Presto Geosystems for details.



#### FIND US | FOLLOW US

We are a global business with accessibility through a worldwide distribution network.





## STRENGTH. FROM THE GROUND UP.

— Since 1979

670 N Perkins Street • Appleton, Wisconsin, USA 800-548-3424 or +1 920-738-1328 Email: info@prestogeo.com • www.prestogeo.com

© 2021 PRESTO GEOSYSTEMS®

GEOSYSTEMS<sup>®</sup>, GEOWEB<sup>®</sup>, GEOBLOCK<sup>®</sup>, GEOPAVE<sup>®</sup>, GEOTERRA<sup>®</sup>, GEORUNNER<sup>®</sup>, PADLOC<sup>®</sup> and ATRA<sup>®</sup> are registered trademarks of Reynolds Presto Products, Inc.

LEED® is a registered trademark of the US Green Building Council. This information has been prepared for the benefit of customers interested in Presto GEOSYSTEMS® products. It was reviewed carefully prior to publication. Presto assumes no liability for its accuracy or completeness. Final determination of the suitability of any information or material for the use contemplated, or for its manner of use, is the sole responsibility of the user.

DISTRIBUTED BY: